

# Information Technology (5-Digit SOC) in Wisconsin



200 Washington St Ste 120 Wausau, Wisconsin 54403-5530



# Contents

What is Lightcast Data?	
Report Parameters	
Workforce Map	
Executive Summary	
Supply (Jobs)	
Demographic Details	
Compensation	11
Demand	
What skills are they posting for?	17
Occupation Gain and Drain	
Graduate Pipeline	25
Appendix A (Occupations)	26



# What is Lightcast Data?

Lightcast data is a hybrid dataset derived from official government sources such as the US Census Bureau, Bureau of Economic Analysis, and Bureau of Labor Statistics. Leveraging the unique strengths of each source, our data modeling team creates an authoritative dataset that captures more than 99% of all workers in the United States. This core offering is then enriched with data from online social profiles, resumés, and job postings to give you a complete view of the workforce.

Lightcast data is frequently cited in major publications such as *The Atlantic*, *Forbes*, *Harvard Business Review*, *The New York Times*, *The Wall Street Journal*, and *USA Today*.



**Forbes** 

Harvard Business Review Ehe New Hork Eimes WSJ





# **Report Parameters**

## **63 Occupations**

11-2032	Public Relations Managers
11-3012	Administrative Services Managers
11-3021	Computer and Information Systems
Managers	
11-3071	Transportation, Storage, and Distribution
Managers	
11-3131	Training and Development Managers

13-1041	Compliance Officers
13-1111	Management Analysts
13-1161	Market Research Analysts and Marketing
Specialists	i.
13-1199	Business Operations Specialists, All Other
	· · · · · · · · · · · · · · · · · · ·

## 1 State

55 Wisconsin

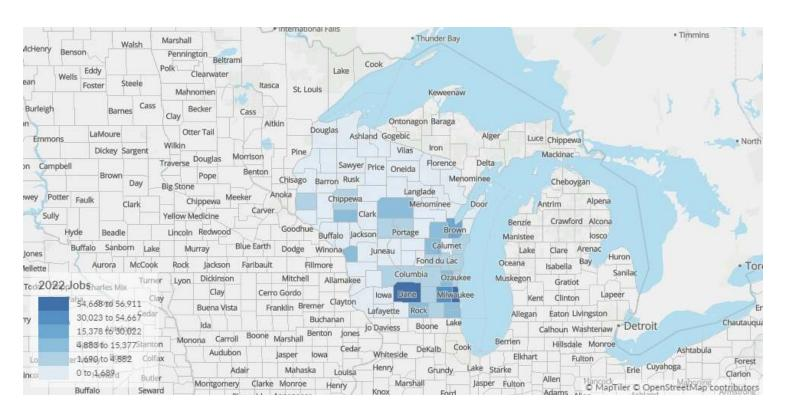
#### Class of Worker

QCEW Employees, Non-QCEW Employees, and Self-Employed

The information in this report pertains to the chosen occupations and geographical area.



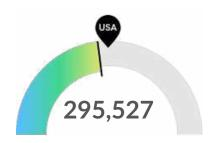
# Workforce Map





# **Executive Summary**

## Light Hiring Competition Over a Thin Supply of Regional Talent



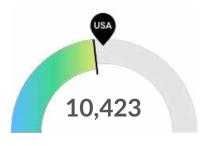
#### Supply (Jobs)

Wisconsin is not a hotspot for this kind of talent. The national average for an area this size is 331,913\* employees, while there are 295,527 here.



#### Compensation

The cost for talent is low in Wisconsin. The national median salary for your occupations is \$68,599, while you'll pay \$60,993 here.



#### **Demand (Job Postings)**

Competition from online job postings is low in Wisconsin. The national average for an area this size is 11,598\* job postings/mo, while there are 10,423 here.

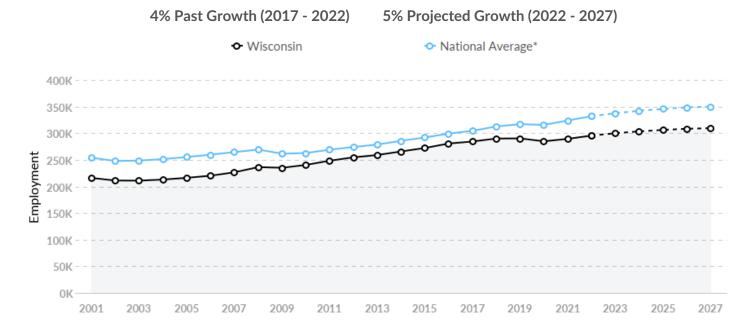
<sup>\*</sup>National average values are derived by taking the national value for your occupations and scaling it down to account for the difference in overall workforce size between the nation and Wisconsin. In other words, the values represent the national average adjusted for region size.



# Supply (Jobs)

### Supply Is Lower Than the National Average

The regional vs. national average employment helps you understand if the supply of your occupations is a strength or weakness for Wisconsin, and how it is changing relative to the nation. An average area of this size would have 331,913\* employees, while there are 295,527 here. This lower than expected supply may make it more difficult to find candidates. The gap between expected and actual employment is expected to increase over the next 5 years.



<sup>\*</sup>National average values are derived by taking the national value for your occupations and scaling it down to account for the difference in overall workforce size between the nation and Wisconsin. In other words, the values represent the national average adjusted for region size.



## Most Jobs are Found in the Management of Companies and Enterprises Industry Sector

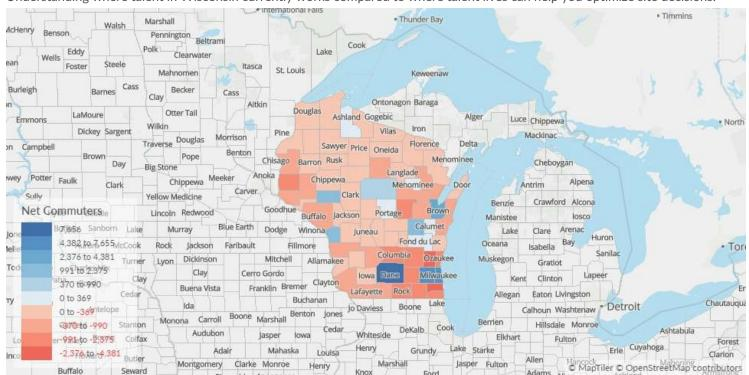




#### Place of Work vs Place of Residence

Where Talent Works

Understanding where talent in Wisconsin currently works compared to where talent lives can help you optimize site decisions.

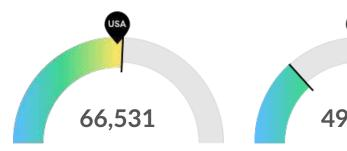


County	Name	2022 Employment	County	Name	2022 Workers
55025	Dane County, WI	56,911	55025	Dane County, WI	49,255
55079	Milwaukee County, WI	54,668	55079	Milwaukee County, WI	48,812
55133	Waukesha County, WI	30,023	55133	Waukesha County, WI	25,641
55999	[Wisconsin, county not	19,643	55999	[Wisconsin, county not	19,654
55009	Brown County, WI	15,378	55009	Brown County, WI	12,827

Where Talent Lives



## Retirement Risk Is About Average, While Overall Diversity Is Low



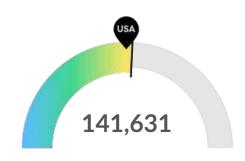
## Retiring Soon

Retirement risk is about average in Wisconsin. The national average for an area this size is 63,898\* employees 55 or older, while there are 66,531 here.



#### **Racial Diversity**

Racial diversity is low in Wisconsin. The national average for an area this size is 110,153\* racially diverse employees, while there are 49,198 here.



#### **Gender Diversity**

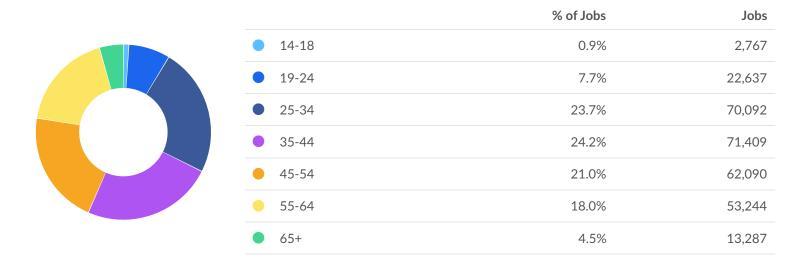
Gender diversity is about average in Wisconsin. The national average for an area this size is 135,394\* female employees, while there are 141,631 here.

<sup>\*</sup>National average values are derived by taking the national value for your occupations and scaling it down to account for the difference in overall workforce size between the nation and Wisconsin. In other words, the values represent the national average adjusted for region size.

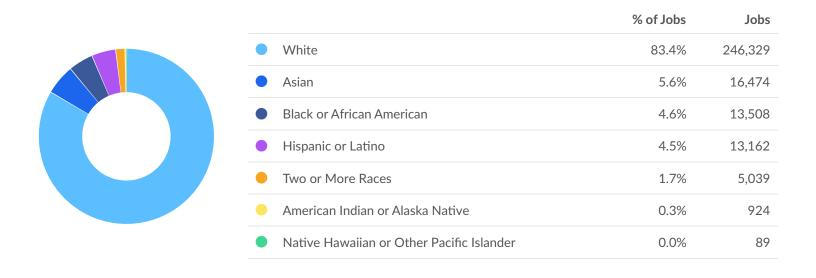


# **Demographic Details**

## **Occupation Age Breakdown**



## Occupation Race/Ethnicity Breakdown





## Occupation Gender Breakdown

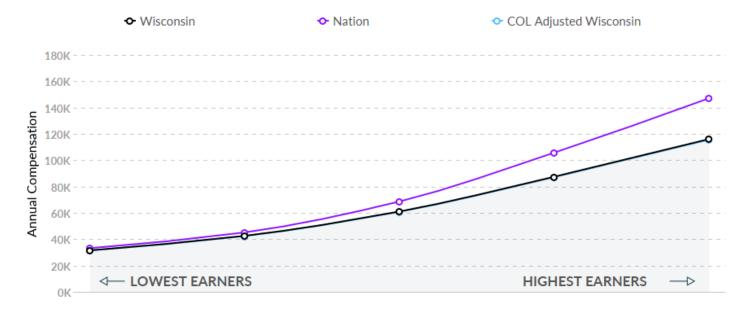




# Compensation

## Talent Is 11% Cheaper, While the Cost of Living May Make Attraction Difficult

In 2021, the median compensation for your occupations in Wisconsin is \$60,993. Based on the national median wage of \$68,599 for this position, this means you will spend about 11% less to employ your occupations here. However, their actual purchasing power will be 11% less than the national median when we adjust for regional cost of living (which is 0% higher than average). This may make it harder to attract talent to the region at this price.





## **Demand**



#### 10,846 Employers Competing

All employers in the region who posted for this job over the last 12 months.



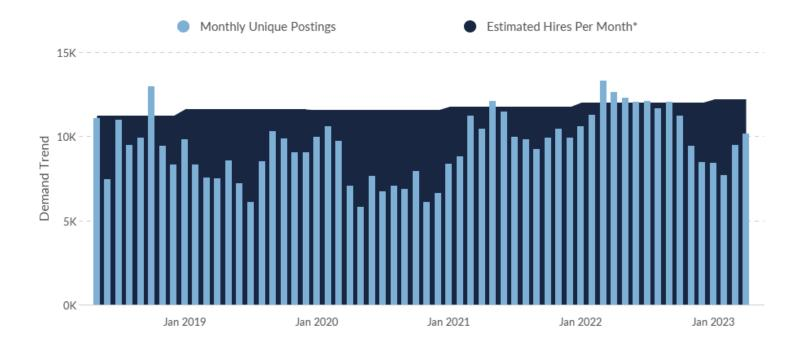
#### 125,081 Unique Job Postings

The number of unique postings for this job over the last 12 months.



#### 29 Day Median Duration

Posting duration is 1 day shorter than what's typical in the region.



Occupation	Avg Monthly Postings (May 2022 - Apr 2023)	Avg Monthly Hires (May 2022 - Apr 2023)
Customer Service Representatives	1,509	3,877
Software Developers	1,049	683
Computer Occupations, All Other	725	130
Industrial Engineering Technologists and Technicians	697	56

<sup>\*</sup>A hire is reported by the Quarterly Workforce Indicators when an individual's Social Security Number appears on a company's payroll and was not there the quarter before. Lightcast hires are calculated using a combination of Lightcast jobs data, information on separation rates from the Bureau of Labor Statistics (BLS), and industry-based hires data from the Census Bureau.



Occupation	Avg Monthly Postings (May 2022 - Apr 2023)	Avg Monthly Hires (May 2022 - Apr 2023)
Computer User Support Specialists	575	455
Management Analysts	343	550
Computer Systems Analysts	348	309
First-Line Supervisors of Office and Administrative Support Workers	392	1,107
Market Research Analysts and Marketing Specialists	348	588
ndustrial Engineers	435	284
Data Scientists	256	61
Electrical Engineers	393	103
Web Developers	169	139
Transportation, Storage, and Distribution Managers	258	85
Operations Research Analysts	223	55
Network and Computer Systems Administrators	140	251
nformation Security Analysts	169	100
Software Quality Assurance Analysts and Testers	126	99
Database Administrators	148	38
Electrical and Electronic Engineering Technologists and Technicians	178	66
Database Architects	107	24
Computer Network Architects	156	77
Computer Programmers	95	89
Business Operations Specialists, All Other	111	594
Public Relations Managers	145	26
Data Entry Keyers	88	236
Engineering Technologists and Technicians, Except Drafters, All Other	101	57
Engineers, All Other	126	48



Occupation	Avg Monthly Postings (May 2022 - Apr 2023)	Avg Monthly Hires (May 2022 - Apr 2023)
Compliance Officers	94	141
Administrative Services Managers	101	135
Telecommunications Equipment Installers and Repairers, Except Line Installers	74	117
Graphic Designers	65	167
Computer and Information Systems Managers	58	182
Technical Writers	42	34
Telecommunications Line Installers and Repairers	49	82
Computer Network Support Specialists	45	95
Instructional Coordinators	40	110
Writers and Authors	39	39
Producers and Directors	30	108
Public Safety Telecommunicators	31	58
Computer Numerically Controlled Tool Programmers	33	45
Editors	25	58
Statisticians	43	21
Mechanical Engineering Technologists and Technicians	34	68
Training and Development Managers	28	17
Electronics Engineers, Except Computer	30	31
Web and Digital Interface Designers	24	36
Librarians and Media Collections Specialists	23	95
Audio and Video Technicians	24	92
Computer Hardware Engineers	16	16
Camera Operators, Television, Video, and Film	11	15
Survey Researchers	11	2
Special Effects Artists and Animators	9	11



Occupation	Avg Monthly Postings (May 2022 - Apr 2023)	Avg Monthly Hires (May 2022 - Apr 2023)
Credit Authorizers, Checkers, and Clerks	6	8
Computer and Information Research Scientists	10	7
Sound Engineering Technicians	6	14
Media and Communication Workers, All Other	4	12
Film and Video Editors	4	15
Radio, Cellular, and Tower Equipment Installers and Repairers	1	9
Health Information Technologists and Medical Registrars	2	21
Desktop Publishers	1	3
Statistical Assistants	0	2

Top Companies	Unique Postings	Top Job Titles	Unique Postings
Uline	2,681	Customer Service Representativ	4,485
University Of Wisconsin-Madiso	1,849	Maintenance Technicians	2,820
Randstad	1,414	Software Engineers	1,603
Actalent	1,360	Manufacturing Engineers	1,513
Robert Half	1,157	Electrical Engineers	1,403

## Top Distinguishing Skills by Demand

Not enough data to display Distinguishing Skills for this occupation.

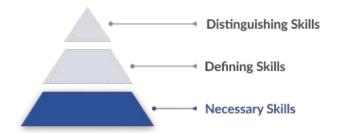
## Top Defining Skills by Demand

Not enough data to display Defining Skills for this occupation.



## Top Necessary Skills by Demand

An occupation's Necessary Skills are the specialized skills required for that job and relevant across other similar jobs. An employee needs these skills as building blocks to perform the more complex Defining Skills.



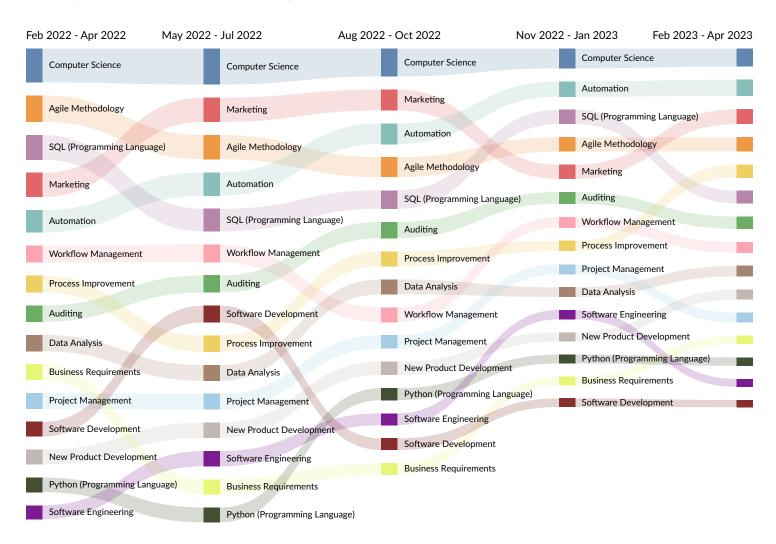
Skill	Salary Boosting	Job Postings Requesting
Computer Science		124,319
SQL (Programming Language)	<b>©</b>	108,580
Marketing	•	93,990
Automation	8	74,521
Agile Methodology	<b>⊘</b>	73,454
Project Management	×	71,881
Auditing	•	66,397
Process Improvement	8	63,946
Valid Driver's License	×	63,166
Business Requirements	×	62,246



# What skills are they posting for?

## Top 15 Skills for Your Selected Job Types by Quarter

Skills help us understand the direction an occupation is headed.





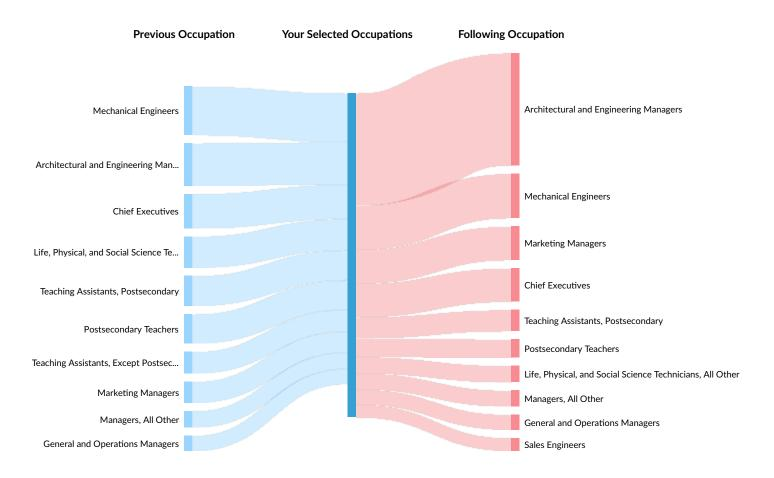
# Occupation Gain and Drain

## **Occupation Gain and Drain**

The table below analyzes the profiles of current and past people in your selected occupations. The left column shows job transitions from other occupations to your selected occupations. The right column shows job transitions from your selected occupations to other occupations.

Please note, results are only available at the national level and the 2 and 5 digit SOC level. Other SOC levels will be converted to 5-digit SOC. Also your selection has been limited to 100 occupations.

The following represents the job transitions of employees in your selected occupations in the United States:



Previous Occupations	Transitions
Mechanical Engineers	24,841
Architectural and Engineering Managers	21,688
Chief Executives	17,533



15,903
15,306
14,956
11,071
10,796
8,341
7,750
6,732
4,524
4,343
4,291
4,005
3,600
3,381
3,375
3,252
3,225
3,058
2,622
2,292
2,097
2,089
2,078
2,013



Previous Occupations	Transitions
Financial and Investment Analysts	1,982
Accountants and Auditors	1,759
First-Line Supervisors of Mechanics, Installers, and Repairers	1,613
Educational, Guidance, and Career Counselors and Advisors	1,567
Natural Sciences Managers	1,497
Coaches and Scouts	1,398
Sales Representatives, Wholesale and Manufacturing, Except Technical and Scientific Products	1,357
Industrial Production Managers	1,334
Stockers and Order Fillers	1,315
Executive Secretaries and Executive Administrative Assistants	1,262
Waiters and Waitresses	1,244
Maintenance and Repair Workers, General	1,237
Social and Community Service Managers	1,149
Fast Food and Counter Workers	1,075
Human Resources Managers	999
Medical and Health Services Managers	965
Demonstrators and Product Promoters	961
Securities, Commodities, and Financial Services Sales Agents	940
First-Line Supervisors of Retail Sales Workers	914
Art Directors	883
Logisticians	875
Registered Nurses	862
Cashiers	858
Education Administrators, Postsecondary	821
Bookkeeping, Accounting, and Auditing Clerks	810

Previous Occupations	Transitions
Real Estate Sales Agents	759
Buyers and Purchasing Agents	628
First-Line Supervisors of Non-Retail Sales Workers	612
Hotel, Motel, and Resort Desk Clerks	581
First-Line Supervisors of Transportation and Material Moving Workers, Except Aircraft Cargo Handling Supervisors	554
Lawyers	498
Meeting, Convention, and Event Planners	467
News Analysts, Reporters, and Journalists	378
Insurance Sales Agents	366
Purchasing Managers	346
Advertising and Promotions Managers	335
Following Occupations	Transitions
Architectural and Engineering Managers	57,313
Architectural and Engineering Managers  Mechanical Engineers	57,313 22,628
Mechanical Engineers	22,628
Mechanical Engineers  Marketing Managers	22,628 17,213
Mechanical Engineers  Marketing Managers  Chief Executives	22,628 17,213 17,035
Mechanical Engineers  Marketing Managers  Chief Executives  Teaching Assistants, Postsecondary	22,628 17,213 17,035 10,789
Mechanical Engineers  Marketing Managers  Chief Executives  Teaching Assistants, Postsecondary  Postsecondary Teachers	22,628 17,213 17,035 10,789 9,400
Mechanical Engineers  Marketing Managers  Chief Executives  Teaching Assistants, Postsecondary  Postsecondary Teachers  Life, Physical, and Social Science Technicians, All Other	22,628 17,213 17,035 10,789 9,400 8,347
Mechanical Engineers  Marketing Managers  Chief Executives  Teaching Assistants, Postsecondary  Postsecondary Teachers  Life, Physical, and Social Science Technicians, All Other  Managers, All Other	22,628 17,213 17,035 10,789 9,400 8,347 8,159
Mechanical Engineers  Marketing Managers  Chief Executives  Teaching Assistants, Postsecondary  Postsecondary Teachers  Life, Physical, and Social Science Technicians, All Other  Managers, All Other  General and Operations Managers	22,628 17,213 17,035 10,789 9,400 8,347 8,159 7,678
Mechanical Engineers  Marketing Managers  Chief Executives  Teaching Assistants, Postsecondary  Postsecondary Teachers  Life, Physical, and Social Science Technicians, All Other  Managers, All Other  General and Operations Managers  Sales Engineers	22,628 17,213 17,035 10,789 9,400 8,347 8,159 7,678 6,576
Mechanical Engineers  Marketing Managers  Chief Executives  Teaching Assistants, Postsecondary  Postsecondary Teachers  Life, Physical, and Social Science Technicians, All Other  Managers, All Other  General and Operations Managers  Sales Engineers  Teaching Assistants, Except Postsecondary	22,628 17,213 17,035 10,789 9,400 8,347 8,159 7,678 6,576 5,665



Following Occupations	Transitions
Civil Engineers	3,195
Financial Managers	2,887
Human Resources Specialists	2,585
Training and Development Specialists	2,528
Sales Representatives, Wholesale and Manufacturing, Technical and Scientific Products	2,447
First-Line Supervisors of Production and Operating Workers	2,328
Retail Salespersons	2,195
Social and Human Service Assistants	2,143
Secretaries and Administrative Assistants, Except Legal, Medical, and Executive	1,957
Teachers and Instructors, All Other	1,765
Sales Representatives of Services, Except Advertising, Insurance, Financial Services, and Travel	1,588
Industrial Production Managers	1,362
First-Line Supervisors of Mechanics, Installers, and Repairers	1,345
Public Relations Specialists	1,311
Education Administrators, Kindergarten through Secondary	1,223
Medical Scientists, Except Epidemiologists	1,221
Natural Sciences Managers	1,204
Social and Community Service Managers	1,185
Executive Secretaries and Executive Administrative Assistants	1,169
Medical and Health Services Managers	1,158
Educational, Guidance, and Career Counselors and Advisors	1,135
Coaches and Scouts	1,017
Accountants and Auditors	964
Financial and Investment Analysts	961



Following Occupations	Transitions
Human Resources Managers	960
Sales Representatives, Wholesale and Manufacturing, Except Technical and Scientific Products	864
Construction Managers	753
Real Estate Sales Agents	725
Education Administrators, Postsecondary	709
Demonstrators and Product Promoters	659
Art Directors	655
Securities, Commodities, and Financial Services Sales Agents	640
Registered Nurses	598
Personal Financial Advisors	576
Stockers and Order Fillers	534
First-Line Supervisors of Retail Sales Workers	529
First-Line Supervisors of Non-Retail Sales Workers	480
Logisticians	470
Waiters and Waitresses	442
Bookkeeping, Accounting, and Auditing Clerks	441
Lawyers	378
Buyers and Purchasing Agents	362
Property, Real Estate, and Community Association Managers	354
First-Line Supervisors of Transportation and Material Moving Workers, Except Aircraft Cargo Handling Supervisors	346
Purchasing Managers	337
Advertising and Promotions Managers	275
News Analysts, Reporters, and Journalists	266
Insurance Sales Agents	256
Loan Officers	256
ightcast Q2 2023 Data Set   lightcast.io	23

Following Occupations	Transitions
Meeting Convention and Event Planners	228



# **Graduate Pipeline**



#### 338 Programs

471 programs can train for this job, while only 338 programs have produced completers in this region.



#### 46,054 Completions (2021)

The completions from all regional institutions for all degree types.



#### 37,202 Openings (2021)

The average number of openings for an occupation in the region is 585.

Top Programs	Completions (2021)	Top Schools	Completions (2021)
Business Administration and Ma	4,121	University of Wisconsin-Madison	9,998
Biology/Biological Sciences, Gen	1,859	University of Wisconsin-Milwau	4,068
Accounting	1,632	University of Wisconsin-Whitew	2,294
Liberal Arts and Sciences, Gener	1,572	Marquette University	1,873
Marketing/Marketing Managem	1,550	University of Wisconsin-Eau Cla	1,781



# Appendix A (Occupations)

Code	Description
11-2032	Public Relations Managers
11-3012	Administrative Services Managers
11-3021	Computer and Information Systems Managers
11-3071	Transportation, Storage, and Distribution Managers
11-3131	Training and Development Managers
13-1041	Compliance Officers
13-1111	Management Analysts
13-1161	Market Research Analysts and Marketing Specialists
13-1199	Business Operations Specialists, All Other
15-1211	Computer Systems Analysts
15-1212	Information Security Analysts
15-1221	Computer and Information Research Scientists

Code	Description
15-1231	Computer Network Support Specialists
15-1232	Computer User Support Specialists
15-1241	Computer Network Architects
15-1242	Database Administrators
15-1243	Database Architects
15-1244	Network and Computer Systems Administrators
15-1251	Computer Programmers
15-1252	Software Developers
15-1253	Software Quality Assurance Analysts and Testers
15-1254	Web Developers
15-1255	Web and Digital Interface Designers
15-1299	Computer Occupations, All Other



Code	Description
15-2031	Operations Research Analysts
15-2041	Statisticians
15-2051	Data Scientists
17-2061	Computer Hardware Engineers
17-2071	Electrical Engineers
17-2072	Electronics Engineers, Except Computer
17-2112	Industrial Engineers
17-2199	Engineers, All Other
17-3023	Electrical and Electronic Engineering Technologists and Technicians
17-3026	Industrial Engineering Technologists and Technicians
17-3027	Mechanical Engineering Technologists and Technicians
17-3029	Engineering Technologists and Technicians, Except Drafters, All Other

Code	Description
19-3022	Survey Researchers
25-4022	Librarians and Media Collections Specialists
25-9031	Instructional Coordinators
27-1014	Special Effects Artists and Animators
27-1024	Graphic Designers
27-2012	Producers and Directors
27-3041	Editors
27-3042	Technical Writers
27-3043	Writers and Authors
27-3099	Media and Communication Workers, All Other
27-4011	Audio and Video Technicians
27-4014	Sound Engineering Technicians



Code	Description
27-4031	Camera Operators, Television, Video, and Film
27-4032	Film and Video Editors
27-4099	Media and Communication Equipment Workers, All Other
29-9021	Health Information Technologists and Medical Registrars
43-1011	First-Line Supervisors of Office and Administrative Support Workers
43-4041	Credit Authorizers, Checkers, and Clerks
43-4051	Customer Service Representatives
43-5031	Public Safety Telecommunicators

Code	Description
43-9021	Data Entry Keyers
43-9031	Desktop Publishers
43-9111	Statistical Assistants
49-2021	Radio, Cellular, and Tower Equipment Installers and Repairers
49-2022	Telecommunications Equipment Installers and Repairers, Except Line Installers
49-9052	Telecommunications Line Installers and Repairers
51-9162	Computer Numerically Controlled Tool Programmers